

MONTHLY MEMBERSHIP PROGRESS REPORT

District 8 L

Results as of: 09/30/2017

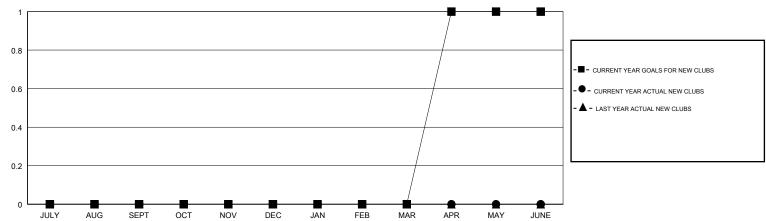


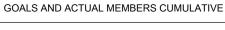
LOCATION LOUISIANA

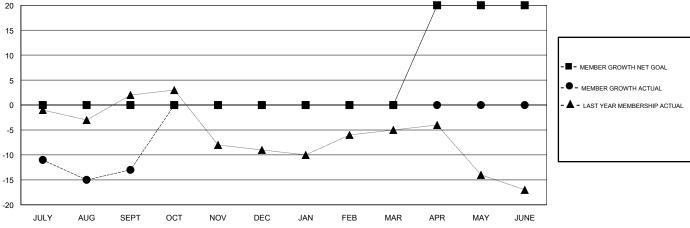
GMT CA

Clubs				Members			
RESULTS FOR 2017-2018				RESULTS FOR 2017-2018			
QUARTER	NEW CLUB GOAL	NEW CLUBS	DROPPED CLUBS	QUARTER	MEMBER GROWTH NET GOAL	MEMBER GROWTH ACTUAL	DROPPED MEMBERS ACTUAL (including transfers)
JULY/AUG/SEPT	0	0	0	JULY/AUG/SEPT	0	14	27
OCT/NOV/DEC	0	0	0	OCT/NOV/DEC	0	0	0
JAN/FEB/MAR	0	0	0	JAN/FEB/MAR	0	0	0
APR/MAY/JUNE	1	0	0	APR/MAY/JUNE	20	0	0









-■- MEMBER GROWTH NET GOAL	
- ● - MEMBER GROWTH ACTUAL	
- ▲ - LAST YEAR MEMBERSHIP ACTUAL	

DROPPED CLUBS: 0	
DROPPED MEMBERS	
DECEASED	2
CLUB CANCELLED	0
OTHER	25
TOTAL	27

9 CLUBS OF 22 ADDED 1 OR MORE	GENDER DIST	RIBUTION
NEW MEMBERS	MALE	619
	FEMALE	224
	Women Percentag	e Fiscal Year G

	Women Percentage Fiscal Year Goal: 30%
CLICK HERE FOR CUMULATIVE	TOTAL FAMILY UNIT MEMBERS
MEMBERSHIP DATA	

108

55

619 (73.43%)

224 (26.57%)